


These activities and ideas are based around the book "Zog"
By Julia Donaldson.


All activities could be done without the book!




Other stories to read,
enjoy and link our
activities to.







Have You Seen My



Flying practice

Zog makes various
attempts to fly and always
remembers to practise just
like his teacher tells him to.
It's time to be dragons!
Can you time
your flights?




Talking Together

Set out your flight plan! Get timing!

Dragon Flight Plan

Flight	<u>Time taken</u>
Around the room	
Around the downstairs	
Around the upstairs	
Around the house	
Around the garden	
Around the park	
?	1



Flying doctor biscuits

Lots of us have been doing baking recently. We know how helpful the flying doctors were to everyone in the story.

Use your skills in weighing and measuring to make flying doctor biscuits. Who could you bake these for.





Gingerbread People

Ingredients (A grown up)


- •350g/l2oz plain flour plus extra for rolling out
 - •I tsp bicarbonate of soda
 - •2 tsp ground ginger I tsp ground cinnamon
 - •125g/4½oz butter
 - •175g/6oz light soft brown sugar
 - •l egg
 - •4 tbsp golden syrup

To decorate - writing <u>icing</u> /cake decorations (Colours that doctors/nurses /paramedic's might wear.)

Talking Together - How to make your Gingerbread NHS

- I. Sift together the flour, bicarbonate of soda, ginger and cinnamon and pour into the bowl. Add the butter and stir until the mix looks like breadcrumbs. Stir in the sugar. (Use a food processor if you have one to make it easier.)
 - 2. Lightly beat the egg and golden syrup together, add to the mixture until the mixture clumps together. Tip the dough out, knead briefly until smooth, wrap in cling film and leave to chill in the fridge for 15 minutes.
 - 3. Preheat the oven to 180°C/160°C Fan/Gas 4. Line two baking trays with greaseproof paper.
- 4. Roll the dough out to a 0.5cm/ $\frac{1}{4}$ in thickness on a lightly floured surface. Using cutters, cut out the gingerbread people shapes and place on the baking tray, leaving a gap between them.
- 5. Bake for 12–15 minutes, or until lightly golden-brown. Leave on the tray for 10 minutes and then move to a wire rack to finish cooling. When cooled decorate with the writing icing. Who will you make?






Find your inner Dragon

Tell me a dragon is full of beautiful detailed illustrations and language about each dragon. Each dragon in this book is unique to each person. What would your Dragon be like?









White Rose Maths



White Rose Maths









White

Starting With a Story

Learning through Play

A helping hand to where our activities link in our schemes and the EYFS.

Reception - Notes and guidance

Summer Progression

Measurement

Measure

Length, height and distance

Development matters -Shape space and Measure 40-60

Can describe their relative position such as 'behind' or 'next to'.

Orders two or three items by length or height.

Orders and sequences familiar events.

Measures short periods of time in simple ways.

Early Learning Goal -Shape Space and Measure

Children use everyday language to talk about size, weight, capacity, position, distance, time and money to compare quantities and objects and to solve problems. They recognise, create and describe patterns.

They explore characteristics of everyday objects and shapes and use mathematical language to describe them.